





77631 ZURI

The Zuri collection is sleek, tailored upholstery at it's finest. Influenced by classic Italian design, the Zuri collection features clean-lined box border cushions with a unique pull detail on each seat. The arm cushions are double-padded for added comfort and tightly tailored to maintain the collection's sleek appearance. Rounded edges feature added padding to soften each angle. The trademark stiletto legs are available in either a solid wood or brushed metal option. Impressive in both a sofa or sectional configuration, the Zuri collection is an eyecatching addition to your living space.

FEATURES

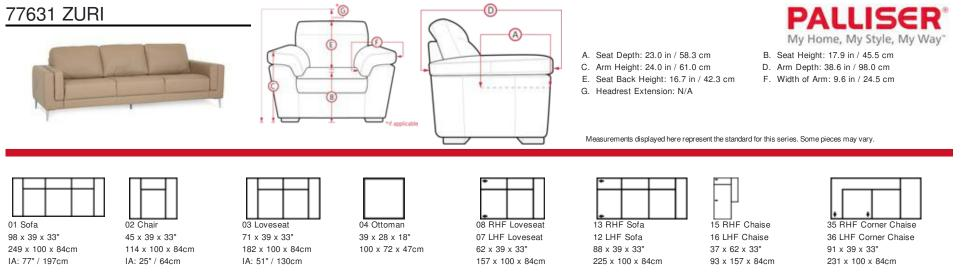
- Frame Construction: The majority of Palliser frames are constructed from engineered wood products, hardwood or softwood; joints are pinned and glued for uniformity and strength.
- Cushions: Attached seat cushions feature a highresiliency, high density foam core with a polyester wrap, Semi-attached back cushions feature a fibre filling, blown into channels to prevent shifting and provide pillow-soft comfort
- Suspension: Seat suspension features interwoven 100% premium elastic webbing, engineered to provide consistent comfort and endurance
- Cover: All Palliser Fabrics, All Palliser Leathers
- Features: Single and double needle top stitching for luxurious tailoring (on leather and select fabrics)













40 RHF Sofa Split 39 LHF Sofa Split 99 x 39 x 33" 251 x 100 x 84cm

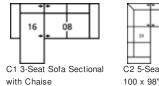


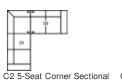




POPULAR CONFIGURATIONS

Note: Always assemble configurations from right hand facing to left hand facing. Dimensions are shown as width x depth.





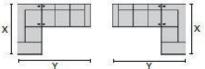






CE 4-Seat Corner Sectional CX 6-Seat Corner Sectional with Chaise Lounge 127 x 98"

Dimensions are the same for reverse direction where applicable.



Specifications are correct at time of printing and are subject to change without notice.

LHF = left hand facing means the "end arm" is on the LEFT HAND SIDE of the upholstered piece when you are standing in front of the piece. RHF = right hand facing means the "end arm" is on the RIGHT HAND SIDE of the upholstered piece when you are standing in front of the piece. Actual measurements for each item may vary from what is shown here. Please allow up to a +/- 1 inch difference.